
## Can Am Outlander / Renegade GEN 1 Rear Diff Brace


- Remove plastic CV Boot Guards

- Some of the FACTORY bolts will be used for this installation and ALL of the factory nuts will be used for this installation.


- Take notice of the 2 smaller brackets, 1 is designed to work on the LEFT side and clear the rear brake caliper



-This is the left side of the machine showing all the placement of all hardware.



-Left side of machine showing the smallest bracket clearing the brake caliper.



## -Right side of machine



-Rear of machine showing the 4.5" long cross bar between the left and right sides of the bracket.



