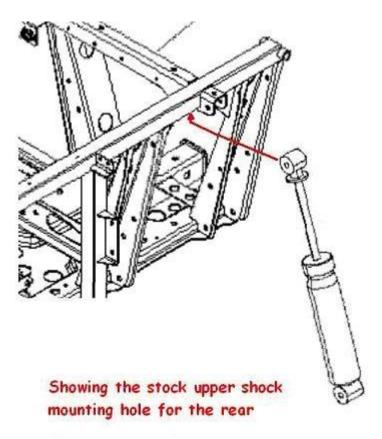
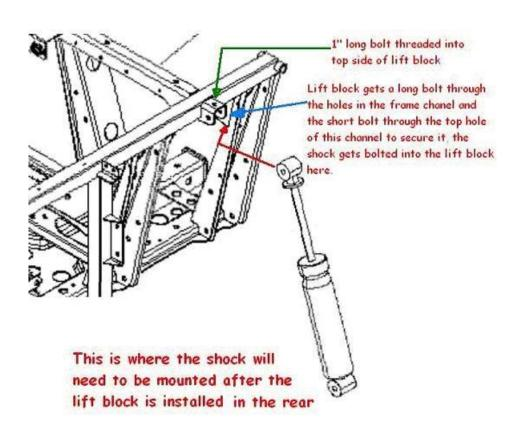
2009 Polaris Ranger XP

REAR Lift Kit Instructions.





Factory shock position, rear left side,



Lift Block installed on rear left side,

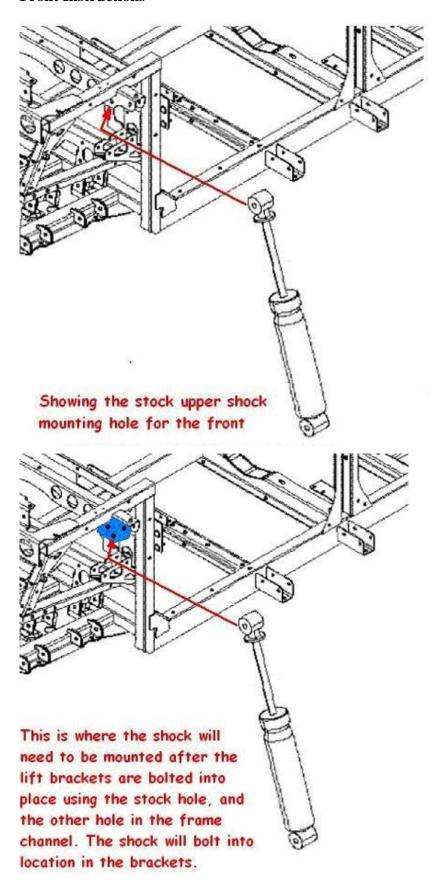




Shock mounted in lift block, rear left side,



Front Instructions



Factory shock position, Front left side,



Notice the position of 2 aluminum bushings and 1 lift bracket



And now both lift brackets, and the shock mounted into the new position in the center hole location of the lift brackets

